

# Carbon Steel Ball Valves 62 Series

1/4" - 1" BSP

- Ideally suited for most industrial applications
- Easy installation, simple operation and maintenance free
- 1/4, 3/8, 1/2 BSP ball valves for high pressure applications
- Lever or tee handle options



## **Technical Data**

## Medium:

Compressed air, water, inert gases and any other fluid compatible with the valve materials

#### Port Sizes:

1/4, 3/8, 1/2, 3/4, 1 BSPP

# Operating Pressure:

140 bar (PTFE seats)

208 bar (Nylon seats)

# Operating Temperature:

-30°C to 220°C

# Materials:

Body: Steel

Stem: Carbon Steel

Thrust washer: Reinforced PTFE Stem Seal: Reinforced PTFE

Sterri Sear. Remidiced Fife

Follower: Stainless steel, type 304 Spring Washer: Zinc plated steel

Handle: Zinc plated steel with vinyl grip

Ball: Chrome plated carbon steel Seats: Reinforced PTFE or nylon

End Cap: Carbon Steel

# **Ordering Information**

To order quote the appropriate product numbers from the tables on the following pages.

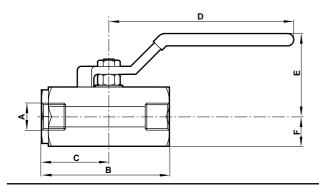




#### **General Information**

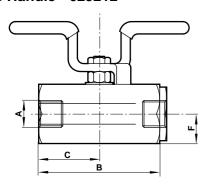
Series	Handle	Material	Max	Thread
		Seat	Pressure (bar)	Standards
625112	Lever	PTFE	140	ISO 228/1
625212	Tee	PTFE	140	ISO 228/1
626212	Tee	Nylon	208	ISO 228/1

## Lever Handle - 625112



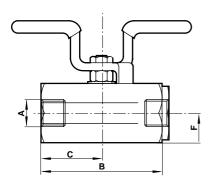
Model	Thread	Max Press	Α	В	С	D	E	F
	BSPP	(bar)	Through Bore					
625112128	1/4	140	10	51	25,4	96	41	13,5
625112138	3/8	140	10	51	25,4	96	41	13,5
625112148	1/2	140	14	63,5	32	96	44	16
625112168	3/4	140	17	75	37,5	129,5	53	20,5
625112188	1	140	22	89	44	129,5	58	25,4

# Tee Handle - 625212



Model	Thread	Max Press	Α	В	С	F
	BSPP	(bar)	Through Bore			
625212128	1/4	140	10	51	25,4	13,5
625212138	3/8	140	10	51	25,4	13,5
625212148	1/2	140	14	63,5	32	16
625212168	3/4	140	17	75	37,5	20,5
625212188	1	140	22	89	44	25,4

# Tee Handle - 626212 (High Pressure)



	Model		Max Press (bar)	A Through Bore	В	С	F
ĺ	626212128	1/4	208	10	51	25,4	13,5
ĺ	626212138	3/8	208	10	51	25,4	13,5
ĺ	626212148	1/2	208	14	63,5	32	16

# Warning

These products are intended for use in industrial compressed air systems only. Do not use these products where pressures and temperatures can exceed those listed under '**Technical Data**'.

Before using these products with fluids other than those specified, for non-industrial applications, life-support systems, or other applications not

within published specifications, consult Norgren.

Through misuse, age, or malfunction, components used in fluid power systems can fail in various modes. The system designer is warned to consider the failure modes of all component parts used in fluid power systems and to provide adequate safeguards to prevent personal injury or damage to equipment in the event of such failure.

System designers must provide a warning to end users in the system instructional manual if protection against a failure mode cannot be

adequately provided.

System designers and end users are cautioned to review specific warnings found in instruction sheets packed and shipped with these products where applicable.