



Analogue Pressure Sensors for pneumatic applications Pressure ranges -1 to 25 bar (relative pressure)

- Robust sensor for industrial applications
- Linearity ± 0.5% final value
- Vacuum and overpressure
- High overpressure
- Temperature compensated
- Two-wire technology (4 20 mA)
- Fluid connection female thread or flange



Electronic pressure sensors are devices which are usually positioned next to the point of measurement.

The fluidic signal is being converted into a standard pressure proportional output signal of 4 - 20 mA by means of a piezoresistant sensor and an electronic circuit, latter of which is amplifying, linearising and temperature compensating this signal.



Symbol



Technical data

Fluids:

For filtered, lubricated or unlubricated compressed air

Fluid connection:

G 1/4 female, flange or 1/4 NPTF

Mounting position:

Optional

Weight:

0.15 kg

Fluid Temperature:

-10 °C - +85 °C

Ambient temperature:

-10 °C - +85 °C

Interference emission:

EN 50081-1

Interference immunity

EN 50082-2

Degree of protection (acc. to DIN 40050):

IP 65 (with mounted plug)

Materials (in contact with fluid:

Housing Aluminium anodized

Sensor Silicium piezoresistant (with passive side

to the fluid)

O-ring NBR (flange option)

Power supply:

10 – 32 VDC

Residual ripple (max.):

10 % (within 10 – 32 V)

Output signal:

4 - 20 mA (two-wire technology)

Load resistance:

See diagram

Electrical connection:

DIN 43650

M 12 x 1

Polarity:

Short-circuit-proof

Measuring range:

See table overleaf

Linearity:

± 0.5% final value

Hysteresis:

 $< \pm 0.15\% FS$

Temperature sensitivity:

Zero point $< \pm 0.3\%$ FS / 10 K Range $< \pm 0.4\%$ FS / 10 K

Standard versions (Electrical connection DIN 436501)

Туре	Measuring range (bar) (Relative pressure)	Max. value (bar) (Over pressure)	Fluid connection	Output signal (mA)	Dimensional drawing no.
0862081	-1 - +1	10	G 1/4	4 – 20	01
0862085	-1 - +1	10	Flansch	4 – 20	02
0862181	0 – 10	30	G 1/4	4 – 20	01
0862185	0 – 10	30	Flansch	4 – 20	02
0862381	0 – 25	40	G 1/4	4 – 20	01
0862385	0 – 25	40	Flansch	4 – 20	02

¹⁾ Plug within scope of supply.

On request

Variations with electrical connection M 12 x 12)

Туре	Measuring range (bar) (Relative pressure)	Max. value (bar) (Over pressure)	Fluid connection	Output signal (mA)	Dimensional drawing no
0862082	-1 - +1	10	G 1/4	4 – 20	03
0862086	-1 - +1	10	Flansch	4 – 20	04
0862182	0 – 10	30	G 1/4	4 – 20	03
0862186	0 – 10	30	Flansch	4 – 20	04
0862382	0 – 25	40	G 1/4	4 – 20	03
0862386	0 – 25	40	Flansch	4 – 20	04

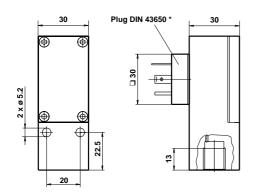
²⁾ Plug not within scope of supply. Please refer to accessories on page 4.

Option selector (versions on request)

0	8	6	2	х	х	Х				
							X = Fluid connection	1	=	G 1/4 female / DIN 43650
								2	=	G 1/4 female / M 12 x 1
								3	=	1/4 NPT / DIN 43650
								4	=	1/4 NPT / M 12 x 1
								5	=	Flange / DIN 43650
								6	=	Flange / M 12 x 1
							X = Output signal	8	=	analog 4 – 20 mA
							X = Measuring range	0	=	-1 – +1 bar
								1	=	0 – 10 bar
								3	=	0 – 25 bar
							Series 18S	086	62 =	18S - Pressure sensor



Dimensional drawing 01 Fluid connection G 1/4 / DIN 43650



^{*} Dimension plug mounted: 75 mm

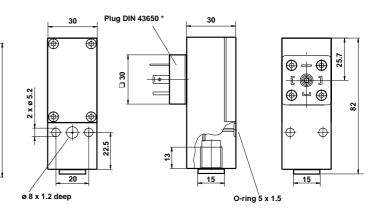
Dimensional drawing 02 Flange connection / DIN 43650

 \oplus

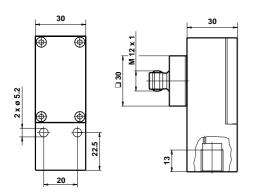
 \oplus

(4)

Ф



Dimensional drawing 03 Fluid connection G 1/4 / M 12 x 1



Dimensional drawing 04 Flange connection / M 12 x 1

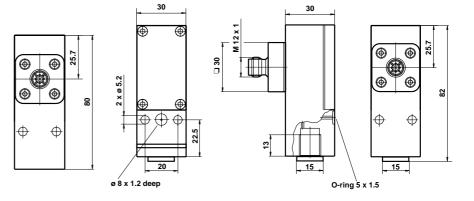
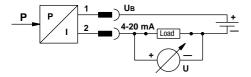


Diagram electrical connection

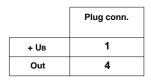


Terminal connection plug

	Plug connection
+ UB	1
Output	2



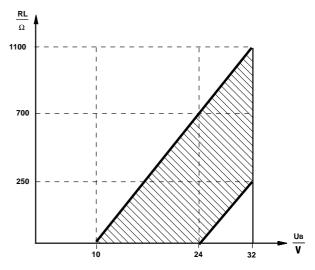
Socket DIN 43650





Socket M 12 x 1

Diagram load resistance



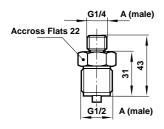
Max. Load: RL = $\frac{\text{UB} - 10}{0.02 \text{ A}} \text{V}_{(\Omega)}$

Plugs for Electrical connection M 12 x 1

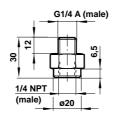
Туре	0523055	straight,	without Kab	el
Type	0523057	straight,	2 m cable,	4 core
Type	0523052	straight,	5 m cable,	4 core
Type	0523056	90°	without cab	le
Type	0523058	90°	2 m cable,	4 core
Type	0523053	90°	5 m cable.	4 core

Accessories

Adaptor Type 0574767



Adaptor Type **0574765** (Brass)



DampingType **0574773** (Brass/Steel)

